Rheological and electrical properties of industrial polymers

¹Israa Meften Hashim

University of Al_Qadisiyah, Nursing College

²Israa Faisal Ghazi

University of Al_Qadisiyah/ College of engineering/material engineering department

Abstract-The current polymer-based PVA-CMC-PEG is methyl cellulose (CMC) reinforced with both polyvinyl (PVA) and polyethylene glycol (PEG) and in different concentrations (g / mL3). 2, 3, 9, 3, 4, 4, 2.6,202).Some of these rheological properties have relative density and reduce viscosity. For these electrical properties, electrical conductivity measurements were then included calculation and molar analysis. The results indicated that all properties increase linearly with increasing concentration of components andproperties except low viscosity, molar conductivity and degree of dissociation of samples.

Introduction

Polymers are one of the most important industrial and chemical products alike, as they have been introduced into most of the daily life of both the individual and society as a whole and have replaced many of these traditional materials used in the past. The different need in polymers industrial and synthesized varieties, where the increased need for polymers with high quality efficiency and the required accomplishment and therefore have changed these modern and advanced studies in the field of polymer science in terms of development The new homogeneous polymers to this development in these new polymeric mixtures where polymer blends science has become the most important science in recent years, especially in those areas of economic, commercial and industrial. The polymeric here is defined as that mixture of two or more polymers and the reactive process is prepared here by the mixture of polymers in both liquid or solid states or in the molten phase [1997, et al, Grum] This mixture is called either Binary, Ternary, or Quaternary depending on the number of polymers [2006, Awham].

The main purpose of the preparation of the polymeric mixtures here is to obtain these new properties and properties (super properties) which can not be found and reached in individual polymers alone. On those polymeric materials that possess those good mechanical and electrical properties.

The different methods in the preparation of polymeric mixtures are as follows:

1. Solid State:

It is the one that mixes the first polymer in the solid state (powder) with the second polymer, which is in the form of white powder and then dissolved here together in the appropriate solvent where this method is the most used methods in industry.

2. Liquid state:

It is by reaction, so that the first polymer is mixed with a second polymer in the liquid phase as the

second polymer is polymerized through the first polymer after mixing them. [Freed, 2005].

1- Theoretical Part

Rheological Properties:

Viscosity here is one of the important phenomena in the materials used and manufactured in general, including those polymeric materials. Extension of polymeric molecules by researching the space of that solution [1971, Bilmeyer].

The polymeric solutions are uniquely different from the solutions of various other substances by being more viscous.

Shear Viscosity is one of the liquid properties and expresses the resistance of liquid molecules in motion. Bajpai, et al).

The viscosity of the polymeric solutions as a result of the friction of these polymeric molecules is explained by the solvent molecules when they move them together with the solution.

This relative wife (η rel) is also defined as the ratio between the wife's polymeric solutions to the wife's pure solvent as in the following equation (Diaa et al. 2010):

$$\eta_{\rm rel} = \frac{\eta_{\rm s}}{\eta_{\rm c}} - - -(1)$$

Shear wife with distilled water and solution respectively.

3 - The specific viscosity n sp Specific Viscosity

It is the ratio between the amount of increase in the viscosity of the solution as a result of its polymer solubility and the viscosity of the pure solvent so that the result is given by:

$$\boldsymbol{\eta}_{sp} = \frac{(\boldsymbol{\eta}_{s} - \boldsymbol{\eta}_{o})}{\boldsymbol{\eta}_{o}} = \boldsymbol{\eta}_{rel} - 1 - - -(2)$$

The ratio between the specific viscosity and the concentration of solution (C) is called the reduction viscosity (η red) Reduced Viscosity

The equation [2002, Wiley] shows:

$$\eta_{red} = \frac{\eta_{sp}}{C} - --(3)$$

2-Electrical Properties

Electrical conductivity is defined as the process in which the transfer of electrical charges from one location to another in that medium is under the influence of that electric field and here is the ionic conduction in those polymers due to the free movement between the ions and those impurities where the chemical composition of the polymer is here. Specific effect in ionic motion where the greater the conductivity of polymers the higher the temperature depending on the equation (AI-Bermany, 2003):

$$\sigma = \Psi e^{-\Delta u/RT} - - - (4)$$

3-ExperimentalPart:

3.1 Materials used in the experiment: The material used herein base (A) Matrix Material: The base material used is carboxy methvl smimoz (Carboxymethyl Cellulose) where carboxymethyl cellulose is a high viscosity of ionic linear polymers and is characterized by dissolving in water and has a degree of fusion (CMC High viscosity) up to (227 °C) and is in the form of a white powder with a moderate smell Non-toxic.

B - Reinforcing materials of the mixture: (PVA) Polyvinyl alcohol is characterized because it contains granules with the ability to dissolve B water in addition to its resistance to do solvents such as oils experiment whit Non-toxic melting point equivalent. (230°C)

3-2 Preparation of Polymer Blends Preparation of Polymer blends Prepared several mixtures of polymers (PVA - (CMC - PEG) by dissolving those specific weights of them in the volume chosen for the experiment (250 ml) of that distilled water as a kind of good solvent for these polymers The magnetic stirrer was used in the mixing process of the components used in order to obtain the most homogeneous mixture at a temperature of 50 ° C for a minimum duration of 45 min. / mL0 .44.0 .38, 0 .34, 0 .3, 0 .26, 0)

Then the cooling process of the mixtures to reach the temperature in the room has been carried out here some rheological and electrical measurements and calculated the concentrations of these mixtures: (Bermany – AI,2011)

4- Measurements:

The density of the mixture used for all concentrations was measured using a bottle of density and a capacity of 26 ml in addition to an electronic scale manufactured by the company (Mettler Switzerland) with a sensitivity of (+0.01).

The viscosity ratio of all concentrations used in the experiment was measured using the German - made Rheocalc viscometer. The electrical connections were also measured using a British origin DDS - 307W conductivity meter.

Results and discussion:

1- Rheological calculations

Fig. (1) shows that there is a linear increase in the density value with increasing concentration of PVA- CMC-PEG mixture. Polymer and this increase is consistent with what the researcher obtained

[Al-Berman, 2011].

2- Shear viscosity values and different concentrations of PVA-CMC-PEG mixture were found. Figure (2) shows the extent of change in shear viscosity ratios with these concentrations. Therefore, the increase in the concentration of the polymer in the mixture used and thus results in a high friction forces rotational and transition between those polymeric molecules and the solvent on the other hand (Numani, 2000).

3 - Those other types used for viscosity such as pouring and specificity behave behavior of sternal viscosity in the same form, through behavior or changes because they are derived from that sternal viscosity as part of it.

4- The relative and specific viscosity values were obtained using these equations (1) and (2) respectively. The results are shown in Figures (3) and (4). The reduced viscosity of PVA - CMC - PEG mixture was calculated using equation (3) and Fig. (5) ((AL-Moussawi, 2015,

5- Electrical Calculations

The electrical conductivity and the different concentrations of the mixture used (PVA- CMC - PEG) were measured by Figure (6) where it is noted that the conductivity increases with increasing concentration and due to the increase in concentration, resulting in an increase in the number of ions and free electrons regularly and resulting Increased electrode polarization within the solution and thus increased conductivity. (Al- Bermany, 2003)

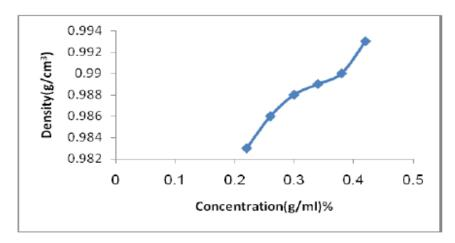
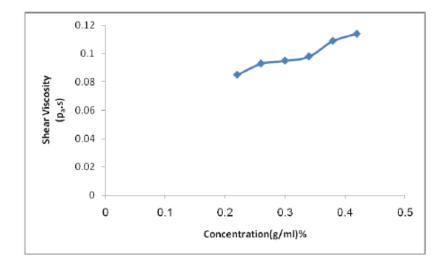
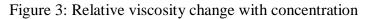


Figure 1: Density change concentration with PVA-CMC-PEG mixture

Fig. 2 :Shear viscosity change with concentration of PVA-CMC-PEG





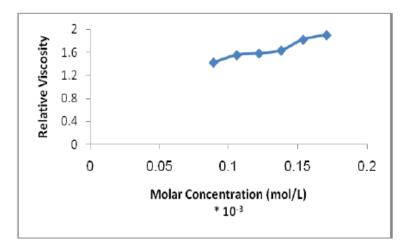


Figure 4: Specific viscosity change

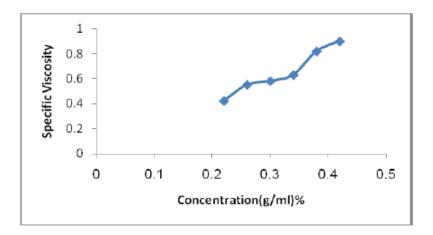
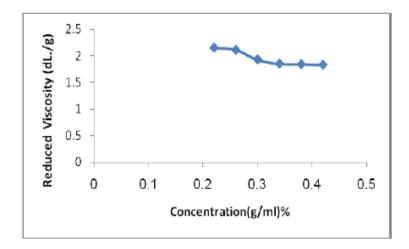
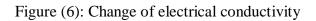
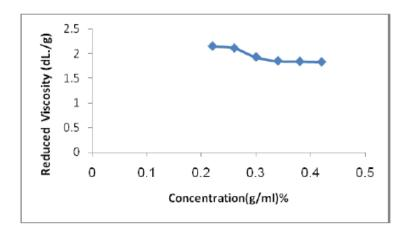


Figure (5) :specific viscosity ratios









Conclusions

Conclusions In the light of the results of this research:

1. These polymers result in continuous changes in their rheological and electrical properties as a result of the addition of PVA-PEG to CMC, which can be utilized in many different industrial applications at present.

2 - When adding (PVA - PEG) the ratio of viscosity to the substance (CMC) and through this we can get different degrees of viscosity for each change in the concentration of the reactant (PVA - PEG) This means obtaining new industrial applications and products for the polymer industry (CMC).

3 - When we add (PVA - PEG) to (CMC) resulted in high electrical conductivity of the mixture and through this can increase the rates of electrical conductivity by increasing the volume of concentration added to the reaction.

Arab Sources:

1. Al-Nomani, Abbas Hadi (2000), Effect of KAMA rays on some physical properties of hydroxyethylcellulose and methylcellulose, Master Thesis, University of Babylon - Faculty of

Science

2. Hamad, Shaimaa Hussein Nofal (2014) Effect of polymer methyl cellulose addition on some physical properties of alcohol and its potential for industrial applications.

3. Hanna, Edmond Mikhael (1992), Electrochemistry, First Printing, Dar Al-Hekma for Printing and Publishing - Baghdad

4. Chemistry book for the second grade of scientific secondary, Hashemite Kingdom of Jordan, edition of 2004.

5. Natural Sciences, by Mohamed Ismail Omar, 2013 First Edition, Scientific Books House, Beirut.

6. Center of Excellence in Polymer Research and Applications, Ain Shams University

References:

1. References AL-Moussawi, A.H.K. (2015). "Effect of Adding Polyacrylamide on some Physical

2. Properties of Polyvinyl Alcohol and its Ability for Industrial Applications) ",

3. M.Sc. Thesis, College of Science, Babylon University. Al- Bermany A.K.J. (2003), "Electrical Properties of Resinex Polymer Babylon

4. University Journal ", Vol. 8, No. 3. Al- Bermany A KJ. (2011)," Study of some mechanical and theological properties of

5. PVA / FeCl3 by ultrasonic ", International journal of Advanced Scientific and Technical Research, Vol. 2, No.1, PP. 222.

6. Abd Al-Amiree S.H. (2003), "Effect of Gamma Ray and Temperature on Some

7. Physical Properties of Poly Styrene-Butadien (SBR) ", M.Sc. Thesis, College

8. of Science, Babylon University. Aneli1, J .: Zaikov G. and Mukbaniani O. (2011). "Electrical Conductivity of Polymer

9. Composites At mechanical Relaxation ", Chemistry and Chemical

10. Technology ", Vol.5, No. 2, PP. 188 Awham M.H. (2006)" Development and study of Blended-Base Polymer composites

11. "PhD Thesis, School of Applied Science - University of Technology Bajpai, AK, Shukla, S.K, Bhanu, S.; Kankane S. (2008)." Responsive polymers in

12. Controlled drug delivery ". Progress in Polymer Science, Vol.33, PP. 1088. Bilmeyer F. W.

(1971)." Textbook of polymer science ", 2nd